# American-Darling B-62-B-5



American Flow Control's American-Darling B-62-B-5 hydrant incorporates over 80 years in design, manufacture, and field experience. This means dependable and efficient operation when needed. Introduced in 1962, the B-62-B-5 hydrant is rated at 200 p.s.i.g. and seat tested at 400 p.s.i.g. This hydrant meets and exceeds all requirements of AWWA C502 for dry-barrel hydrants. The B-62-B-5 hydrant is loaded with the features you expect from a high quality fire hydrant. The all bronze seat and bronze drain ring assure that the B-62-B-5 hydrant is easily repaired by just one person.

#### Standard Features:

- Travel stop located in top of hydrant
- · Bronze-to-bronze seating
- Positive compression, spring-loaded multiport drains
- · Lower valve ball is epoxy coated
- Short, lightweight, disassembly wrench
- Easy 360° rotation of nozzle section
- Centrifugally cast high-strength ductile iron barrels
- Ductile iron 6" base with epoxy-coating
- · Sealed lubrication chamber
- Double O-ring protected bronze valve seat

#### **Benefits:**

 Spring-Loaded Multiport Drains — Three drain ports and four drain outlets are standard features on the B-62--B-5 hydrant. The rod spring assures drains close after only three turns of the rod. This important safety feature prevents wash-outs that can happen on hydrant designs that do not have this important feature.

- **Sealed Lubrication Chamber**—Seals operating threads from grit and moisture and reduces maintenance.
- **Top Travel Stop Nut** Helps prevent stem buckling and damage to bronze components which may occur if excessive torque is applied in the full open position.

#### Specifications:

Fire hydrants shall meet or exceed AWWA C502, latest revision. Rated working pressure shall be 200 p.s.i.g., test pressure shall be 400 p.s.i.g. and hydrants shall include the following specific design criteria: The main valve closure shall be of the compression type, opening against the pressure and closing with the pressure. Traffic feature to be designed for easy 360° rotation of nozzle section during field installation. There shall be a sealed lubrication chamber with triple O-rings to seal operating threads from the waterway and accomodate an anti-friction thrust washer. The main valve opening shall not be less than 5½ and be designed so that removal of all working parts can be accomplished without excavating. The bronze seat shall be threaded into mating threads of bronze for easy field repair. The draining system of the hydrant shall be bronze and be positively activated by the main operating rod. Hydrant drains shall close completely after no more than three turns of the operating nut. There shall be a minimum of three internal ports and four drain port outlets to the exterior of the hydrant. Drain shutoff to be by direct compression closure. Friction loss not to exceed 3.5 p.s.i.g. at 1000 gpm through 4½" pumper nozzle. Hydrants shall be American Flow Control's American-Darling B-62-B-5.

	DIR.	PRODUCT NUMBER	
BURY	TO OPEN	HYDRANT W/DRAIN	HYDRANT L/DRAIN
5' 0"	OL	42691 1 WD	42691 1 ND
5' 6"	OL	42691 2 WD	42691 2 ND
6' 0"	OL	42691 3 WD	42691 3 ND
6' 6"	OL	42691 4 WD	42691 4 ND
7' 0"	OL	42691 5 WD	42691 5 ND
7' 6"	OL	42691 6 WD	42691 6 ND
5' 0"	OR	42696 WD	42696 ND
5' 6"	OR	42697 WD	42697 ND
6' 0"	OR	42697 1 WD	42697 1 ND
6' 6"	OR	42697 2 WD	42697 2 ND
7' 0"	OR	42697 3 WD	42697 3 ND
7' 6"	OR	42697 4 WD	42697 4 ND

WD — With drains open

ND — With drains plugged

\* Hydrants listed are with  $1\frac{1}{2}$ " Pentagon operating nut and  $2-2\frac{1}{2}$ " Hose nozzles and  $1-4\frac{1}{2}$ " Pumper nozzle all NST (national standard).

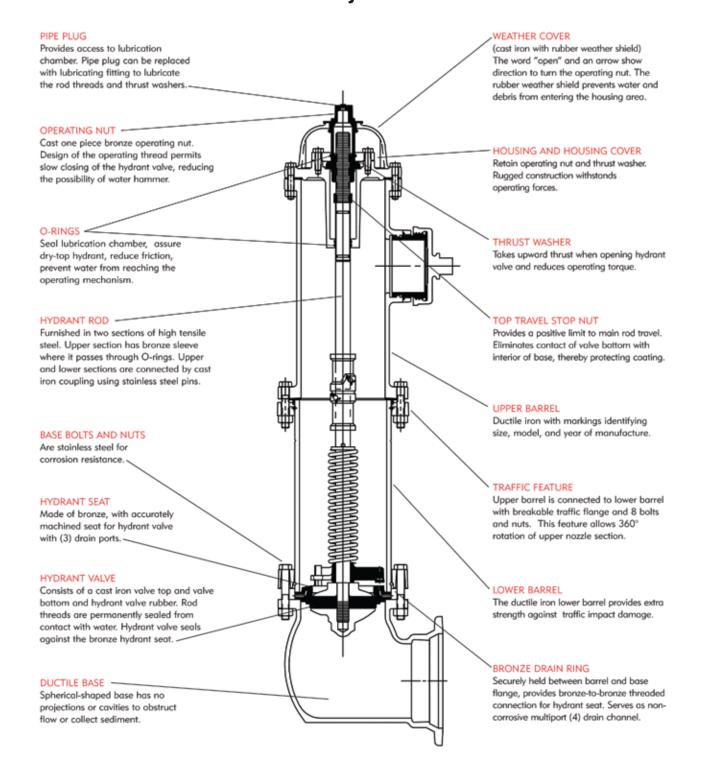
**NOTE:** Demonstration trailer and training tapes are available. Please call your local Team EJP sales office for more information.

Phone: 800-EJP-24HR (357-2447) • Fax: 207-582-5637

# American-Darling B-62-B-5

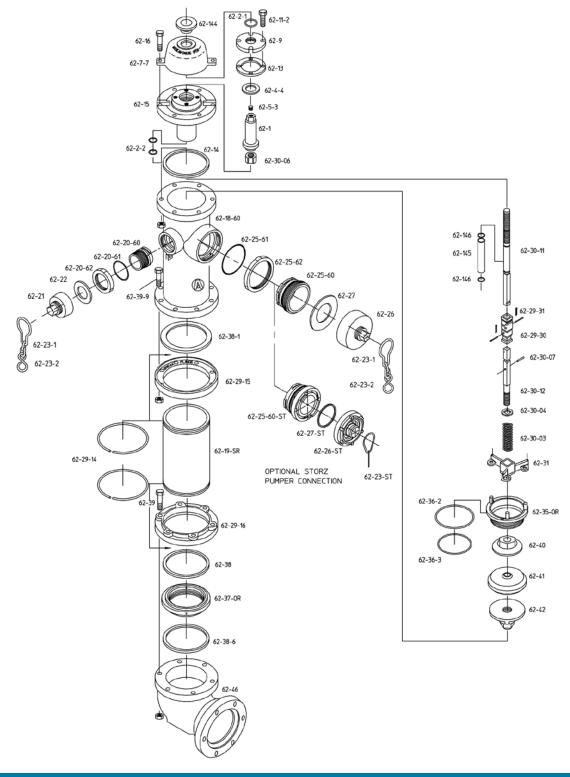


#### 51/4" B-62-B Fire Hydrant Construction



# American-Darling B-62-B-5

#### 51/4" B-62-B Fire Parts Illustration



Phone: 800-EJP-24HR (357-2447) • Fax: 207-582-5637

# American-Darling B-62-B-5

D

#### **How to Order Parts**

The part number shown should be prefixed by the following numbers to designate the size and model of hydrant:

54 for 5¼" valve opening 62 for Model B-62-B

EXAMPLE: 51/4" Operating Nut - 54-62-1


#### **NOTES:**

- Size and shape of nut on operating nut and cap, threading on nozzles and caps, and the direction of opening made to specifications.
- 2. Cap chains are not furnished unless specified.
- 3. All gray iron is ASTM A126 class B.
- 4. Bolts and nuts are rustproofed steel ASTM
- 5. A307 in accordance with AWWA C502.
- 6. Working pressure 200 p.s.i.g., test pressure 400 p.s.i.g.
- 7. Hydrant conforms to AWWA Standard C502.
- 8. Upper barrel can be rotated 360°.
- 9. Factory Mutual Approved and Underwriters Laboratories Listed at 200 p.s.i.g. in allowable configurations.
- 10. Bronze in contact with water contains less than 16 percent zinc.
- 11. 6-inch mechanical joint base is ductile iron.
- 12. Nominal turns to open is 22.

Column   C	PART NO.	QTY	DESCRIPTION	MATERIAL	PRODUCT NUMBER
1		1	Operating Nut OR	Bronze	
Color					
62-2-2   2			<u> </u>		
Capable   Capa					
62.5-3         1         Pipe Plug         Stainless Steel         42700 14           62.7-7         1         Weather Cover OR         Gray Iron         42700 151           62.7-7         1         Weather Cover OL         Gray Iron         42700 151           62-9         1         Housing Cover         Gray Iron         42700 161           62-11-2         4         Housing Cover Gasket         Fiber         42700 16           62-13         1         Housing Gasket         Composition Rubber         42700 09           62-14         1         Housing Gasket         Composition Rubber         42700 18           62-15         1         Housing Bolt and Nut         See Note 4         42700 18           62-16         6         Housing Bolt and Nut         See Note 4         42700 18           62-19-SR         1         Lower Barrel         Ductile Iron         42700 20           62-20-60         2         Hose Nozzle Co-ring         Bronze (See Note 10)         42700 20           62-20-61         2         Hose Nozzle Co-ring         Buna-N         42701 21           62-20-62         2         Hose Nozzle Retainer         Ductile Iron         42700 21           62-20-1         2					
1				· ·	
62-77   1   Weather Cover OL   Gray Iron   42700 152					
1				<del>                                     </del>	
10.21   2				<del>                                     </del>	
1				<del>                                     </del>	
1					
62-15   1					
62-16   6   Housing Bolt and Nut   See Note 4   42700 18				<u> </u>	
62-18-60   1					
C2-19-SR   1	62-16	-		See Note 4	42700 18
62-20-60         2         Hose Nozzle         Bronze (See Note 10)         42700 215           62-20-61         2         Hose Nozzle O-ring         Buna-N         42701 2           62-20-62         2         Hose Nozzle Retainer         Ducitile Iron         42700 216           62-20-63         2         Hose Cap         Gray Iron         42700 21           62-21         2         Hose Cap         Gray Iron         42700 23           62-23-1         1 Per Nozzle         Hose Cap Chain         Steel         42700 24           62-23-2         1 Per Nozzle         Cap Chain S-Hook         Steel         42700 24           62-23-6         1 or 0         Pumper Nozzle         Bronze (See Note 10)         42700 241           62-25-60         1 Per Nozzle         Pumper Nozzle O-ring         Buna-N         42700 271           62-25-61         1 Per Nozzle         Pumper Nozzle Retainer         Ductile Iron         42700 272           62-26-61         1 Per Nozzle         Pumper Cap         Gray Iron         42700 272           62-26-1         1 Per Nozzle         Pumper Cap         Gray Iron         42700 28           62-27-1         1 Per Nozzle         Pumper Cap         Gray Iron         42700 36	62-18-60	1	Upper Barrel w/Pumper	Ductile Iron	42700 191
G2-20-61   2   Hose Nozzle O-ring   Buna-N   42701 2	62-19-SR	1	Lower Barrel	Ductile Iron	42700 20
62-20-62         2         Hose Nozzle Retainer         Ductile Iron         42700 216           62-20-63         2         Hose Nozzle Washer         Teflon         42700 217           62-21         2         Hose Cap         Gray Iron         42700 22           62-23-2         2         Hose Cap Gasket         Rubber         42700 23           62-23-2         1 Per Nozzle         Hose Cap Chain         Steel         42700 24           62-23-2         1 Per Nozzle         Hose Cap Chain         Steel         42700 24           62-23-2         1 Per Nozzle         Bronze (See Note 10)         42700 24           62-25-60         1 or 0         Pumper Nozzle O-ring         Buna-N         42700 271           62-25-62         1 Per Nozzle         Pumper Nozzle Retainer         Ductile Iron         42700 272           62-25-63         1 Per Nozzle         Pumper Cap         Gray Iron         42700 272           62-25-61         1 Per Nozzle         Pumper Cap         Gray Iron         42700 28           62-25-62         1 Per Nozzle         Pumper Cap         Gray Iron         42700 28           62-27         1 Per Nozzle         Pumper Cap         Gray Iron         42700 32           62-29-13         1	62-20-60	2	Hose Nozzle	Bronze (See Note 10)	42700 215
62-20-63         2         Hose Cap         Gray Iron         42700 217           62-21         2         Hose Cap         Gray Iron         42700 23           62-22-1         1 Hose Cap Gasket         Rubber         42700 23           62-23-1         1 Per Nozzle         Hose Cap Chain         Steel         42700 24           62-23-2         1 Per Nozzle         Cap Chain S-Hook         Steel         42700 241           62-23-60         1 or 0         Pumper Nozzle         Bronze (See Note 10)         42700 271           62-25-61         1 Per Nozzle         Pumper Nozzle Co-ring         Buna-N         42700 271           62-25-63         1 Per Nozzle         Pumper Nozzle Washer         Teflon         42700 273           62-25-63         1 Per Nozzle         Pumper Cap         Gray Iron         42700 28           62-26-11         1 Per Nozzle         Pumper Cap         Gray Iron         42700 28           62-29-14         2         Snap Ring         Steel         42700 29           62-29-14         2         Snap Ring         Gray Iron         42700 31           62-29-14         1         Braekable Flange         Gray Iron         42700 31           62-29-30         1         Rod Cplg, a	62-20-61	2	Hose Nozzle O-ring	Buna-N	42701 2
62-21         2         Hose Cap Gasket         Rubber         42700 22           62-22-1         1 Per Nozzle         Hose Cap Gasket         Rubber         42700 24           62-23-1         1 Per Nozzle         Hose Cap Chain         Steel         42700 24           62-23-2         1 Per Nozzle         Cap Chain S-Hook         Steel         42700 241           62-25-60         1 or 0         Pumper Nozzle         Bronze (See Note 10)         42700 271           62-25-61         1 Per Nozzle         Pumper Nozzle Pumper Nozzle Retainer         Ductile Iron         42700 272           62-25-63         1 Per Nozzle         Pumper Nozzle Washer         Teflon         42700 273           62-26-1         1 Per Nozzle         Pumper Cap Gasket         Rubber         42700 273           62-27-1         1 Per Nozzle         Pumper Cap Gasket         Rubber         42700 29           62-29-14         2         Snap Ring         Steel         42700 29           62-29-15         1         Breakable Flange         Gray Iron         42700 30           62-29-16         1         Base Flange         Ductile Iron         42700 32           62-29-31         2         Rod Coupling Breakable         Gray Iron         42700 30	62-20-62	2	Hose Nozzle Retainer	Ductile Iron	42700 216
62-22-2         2         Hose Cap Gasket         Rubber         42700 23           62-23-1         1 Per Nozzle         Hose Cap Chain         Steel         42700 24           62-23-2         1 Per Nozzle         Cap Chain S-Hook         Steel         42700 241           62-25-60         1 or 0         Pumper Nozzle         Bronze (See Note 10)         42700 271           62-25-61         1 Per Nozzle         Pumper Nozzle Retainer         Ductile Iron         42700 271           62-25-62         1 Per Nozzle         Pumper Nozzle Washer         Teffon         42700 273           62-25-63         1 Per Nozzle         Pumper Cap         Gray Iron         42700 273           62-26         1 Per Nozzle         Pumper Cap         Gray Iron         42700 273           62-26         1 Per Nozzle         Pumper Cap Gasket         Rubber         42700 28           62-29-14         2         Snap Ring         Steel         42700 30           62-29-15         1         Breakable Flange         Gray Iron         42700 31           62-29-30         1         Rod Coupling Breakable         Gray Iron         42700 31           62-30-30         1         Hydrant Spring         Spring Steel         42700 36	62-20-63	2	Hose Nozzle Washer	Teflon	42700 217
62-22         2         Hose Cap Gasket         Rubber         42700 23           62-23-1         1 Per Nozzle         Hose Cap Chain         Steel         42700 24           62-23-2         1 Per Nozzle         Cap Chain S-Hook         Steel         42700 241           62-25-60         1 or 0         Pumper Nozzle         Bronze (See Note 10)         42700 261           62-25-62         1 Per Nozzle         Pumper Nozzle Retainer         Ductile Iron         42700 272           62-25-63         1 Per Nozzle         Pumper Nozzle Retainer         Ductile Iron         42700 273           62-25-63         1 Per Nozzle         Pumper Cap         Gray Iron         42700 273           62-26         1 Per Nozzle         Pumper Cap         Gray Iron         42700 273           62-27         1 Per Nozzle         Pumper Cap Gasket         Rubber         42700 29           62-29-14         2         Snap Ring         Steel         42700 31           62-29-15         1         Breakable Flange         Gray Iron         42700 31           62-29-30         1         Rod Coupling Breakable         Gray Iron         42700 31           62-29-31         2         Rod Cylg. and Clip Pins         Stainless/Bronze         42700 05 <td>62-21</td> <td>2</td> <td>Hose Cap</td> <td>Gray Iron</td> <td>42700 22</td>	62-21	2	Hose Cap	Gray Iron	42700 22
1 Per Nozzle   Cap Chain   Steel   42700 24			<u> </u>	<del> </del>	
1 Per Nozzle   1 Per Nozzle   1 Per Nozzle   1 Per Nozzle   2-25-60   1 or 0   2 Pumper Nozzle   3 Bronze (See Note 10)   42700 261   42700 271   42700 271   42700 271   42700 271   42700 271   42700 271   42700 271   42700 271   42700 271   42700 271   42700 271   42700 271   42700 271   42700 271   42700 271   42700 273   42	62-23-1		<u> </u>		
Bronze (See Note 10)   42700 261			<u> </u>		
62-25-61         1 Per Nozzle         Pumper Nozzle O-ring         Buna-N         42700 271           62-25-62         1 Per Nozzle         Pumper Nozzle Retainer         Ductile Iron         42700 272           62-25-63         1 Per Nozzle         Pumper Nozzle Washer         Teflon         42700 273           62-26         1 Per Nozzle         Pumper Cap         Gray Iron         42700 28           62-27         1 Per Nozzle         Pumper Cap Gasket         Rubber         42700 30           62-29-14         2         Snap Ring         Steel         42700 30           62-29-15         1         Breakable Flange         Ductile Iron         42700 31           62-29-16         1         Base Flange         Ductile Iron         42700 32           62-29-30         1         Rod Coupling Breakable         Gray Iron         42700 04           62-30-30         1         Hydrant Spring         Spring Steel         42700 03           62-30-03         1         Hydrant Spring         Spring Steel         42700 33           62-30-04         1         Spring Plate         Steel         42700 33           62-30-06         1         Travel Stop Nut OR         Bronze (See Note 10)         42700 10           62	-				
62-25-62         1 Per Nozzle         Pumper Nozzle Retainer         Ductile Iron         42700 272           62-25-63         1 Per Nozzle         Pumper Cap         Teflon         42700 273           62-26         1 Per Nozzle         Pumper Cap         Gray Iron         42700 28           62-27         1 Per Nozzle         Pumper Cap Gasket         Rubber         42700 30           62-29-14         2         Snap Ring         Steel         42700 31           62-29-15         1         Breakable Flange         Gray Iron         42700 32           62-29-16         1         Base Flange         Ductile Iron         42700 31           62-29-30         1         Rod Coupling Breakable         Gray Iron         42700 02           62-29-30         2         Rod Cylg. and Clip Pins         Stainless/Bronze         42700 05           62-30-03         1         Hydrant Spring         Spring Steel         42700 33           62-30-04         1         Spring Plate         Steel         42700 33           62-30-06         1         Travel Stop Nut OR         Bronze (See Note 10)         42700 10           62-30-11         1         Upper Hydrant Rod OR         Steel         42700 36           62-30-12				1	
62-25-63         1 Per Nozzle         Pumper Cap         Gray Iron         42700 28           62-26         1 Per Nozzle         Pumper Cap         Gray Iron         42700 28           62-27         1 Per Nozzle         Pumper Cap Gasket         Rubber         42700 29           62-29-14         2         Snap Ring         Steel         42700 30           62-29-15         1         Breakable Flange         Gray Iron         42700 31           62-29-16         1         Base Flange         Ductile Iron         42700 32           62-29-30         1         Rod Coupling Breakable         Gray Iron         42700 04           62-29-30         2         Rod Cplg. and Clip Pins         Stainless/Bronze         42700 03           62-30-03         1         Hydrard Spring         Spring Steel         42700 33           62-30-04         1         Spring Plate         Steel         42700 34           62-30-06         1         Travel Stop Nut OR         Bronze (See Note 10)         42700 33           62-30-11         1         Upper Hydrant Rod OR         Steel         42700 35           62-30-11         1         Upper Hydrant Rod OL         Steel         42700 362           62-31         1		<del>                                     </del>			
62-26         1 Per Nozzle         Pumper Cap         Gray Iron         42700 28           62-27         1 Per Nozzle         Pumper Cap Gasket         Rubber         42700 29           62-29-14         2         Snap Ring         Steel         42700 30           62-29-15         1         Breakable Flange         Gray Iron         42700 31           62-29-16         1         Base Flange         Ductile Iron         42700 32           62-29-30         1         Rod Coupling Breakable         Gray Iron         42700 04           62-29-31         2         Rod Cplg. and Clip Pins         Stainless/Bronze         42700 05           62-30-03         1         Hydrant Spring         Spring Steel         42700 34           62-30-04         1         Spring Plate         Steel         42700 34           62-30-06         1         Travel Stop Nut OR         Bronze (See Note 10)         42700 03           62-30-07         1         Spring Plate Pin         Steel         42700 35           62-30-11         1         Upper Hydrant Rod OR         Steel         42700 36           62-30-12         1         Lower Hydrant Rod OL         Steel         42700 37           62-31         1         D					
62-27         1 Per Nozzle         Pumper Cap Gasket         Rubber         42700 29           62-29-14         2         Snap Ring         Steel         42700 30           62-29-15         1         Breakable Flange         Ductile Iron         42700 31           62-29-16         1         Base Flange         Ductile Iron         42700 03           62-29-30         1         Rod Coupling Breakable         Gray Iron         42700 04           62-29-31         2         Rod Cplg. and Clip Pins         Stainless/Bronze         42700 05           62-30-03         1         Hydrant Spring         Spring Steel         42700 33           62-30-04         1         Spring Plate         Steel         42700 34           62-30-06         1         Travel Stop Nut OL         Bronze (See Note 10)         42700 10           62-30-07         1         Spring Plate Pin         Steel         42700 35           62-30-11         1         Upper Hydrant Rod OR         Steel         42700 36           62-30-11         1         Upper Hydrant Rod OL         Steel         42700 36           62-30-12         1         Lower Hydrant Rod         Steel         42700 37           62-33         3         Dra					
62-29-14         2         Snap Ring         Steel         42700 30           62-29-15         1         Breakable Flange         Gray Iron         42700 31           62-29-16         1         Base Flange         Ductile Iron         42700 32           62-29-30         1         Rod Coupling Breakable         Gray Iron         42700 04           62-29-31         2         Rod Cplg. and Clip Pins         Stainless/Bronze         42700 05           62-30-03         1         Hydrant Spring         Spring Steel         42700 33           62-30-04         1         Spring Plate         Steel         42700 34           62-30-06         1         Travel Stop Nut OL         Bronze (See Note 10)         42700 03           62-30-07         1         Spring Plate Pin         Steel         42700 35           62-30-11         1         Upper Hydrant Rod OR         Steel         42700 361           62-30-12         1         Lower Hydrant Rod OL         Steel         42700 362           62-31         1         Drain Lever         Bronze (See Note 10)         42700 39           62-31         1         Drain Lever Washer         Rubber         42700 39           62-33         3         Drain Le				<del> </del>	
62-29-15         1         Breakable Flange         Gray Iron         42700 31           62-29-16         1         Base Flange         Ductile Iron         42700 32           62-29-30         1         Rod Coupling Breakable         Gray Iron         42700 04           62-29-31         2         Rod Cplg. and Clip Pins         Stainless/Bronze         42700 05           62-30-03         1         Hydrant Spring         Spring Steel         42700 33           62-30-04         1         Spring Plate         Steel         42700 34           62-30-06         1         Travel Stop Nut OL         Bronze (See Note 10)         42700 03           62-30-07         1         Spring Plate Pin         Steel         42700 35           62-30-11         1         Upper Hydrant Rod OR         Steel         42700 35           62-30-12         1         Upper Hydrant Rod OL         Steel         42700 36           62-30-12         1         Lower Hydrant Rod         Steel         42700 37           62-31         1         Drain Lever         Bronze (See Note 10)         42700 38           62-33         3         Drain Lever Rivet         Brass         42700 40           62-35-OR         1         H			•		
62-29-16         1         Base Flange         Ductile Iron         42700 32           62-29-30         1         Rod Coupling Breakable         Gray Iron         42700 04           62-29-31         2         Rod Cplg. and Clip Pins         Stainless/Bronze         42700 03           62-30-03         1         Hydrant Spring         Spring Steel         42700 33           62-30-04         1         Spring Plate         Steel         42700 03           62-30-06         1         Travel Stop Nut OR         Bronze (See Note 10)         42700 10           62-30-07         1         Spring Plate Pin         Steel         42700 35           62-30-11         1         Upper Hydrant Rod OR         Steel         42700 36           62-30-11         1         Upper Hydrant Rod OR         Steel         42700 36           62-30-12         1         Lower Hydrant Rod         Steel         42700 36           62-31         1         Drain Lever         Bronze (See Note 10)         42700 37           62-31         1         Drain Lever Washer         Rubber         42700 37           62-33         3         Drain Lever Rivet         Brass         42700 40           62-35-OR         1         Hydra					
62-29-30         1         Rod Coupling Breakable         Gray Iron         42700 04           62-29-31         2         Rod Cplg. and Clip Pins         Stainless/Bronze         42700 05           62-30-03         1         Hydrant Spring         Spring Steel         42700 34           62-30-04         1         Spring Plate         Steel         42700 34           62-30-06         1         Travel Stop Nut OR         Bronze (See Note 10)         42700 10           62-30-07         1         Spring Plate Pin         Steel         42700 35           62-30-11         1         Upper Hydrant Rod OR         Steel         42700 361           62-30-11         1         Upper Hydrant Rod OR         Steel         42700 362           62-30-11         1         Upper Hydrant Rod         Steel         42700 362           62-30-12         1         Lower Hydrant Rod         Steel         42700 362           62-31         1         Drain Lever         Bronze (See Note 10)         42700 37           62-31         1         Drain Lever Washer         Rubber         42700 38           62-33         3         Drain Lever Rivet         Brass         42700 40           62-35-OR         1         Hy				<del>                                     </del>	
62-29-31         2         Rod Cplg, and Clip Pins         Stainless/Bronze         42700 05           62-30-03         1         Hydrant Spring         Spring Steel         42700 33           62-30-04         1         Spring Plate         Steel         42700 34           62-30-06         1         Travel Stop Nut OL         Bronze (See Note 10)         42700 10           62-30-07         1         Spring Plate Pin         Steel         42700 35           62-30-11         1         Upper Hydrant Rod OR         Steel         42700 361           62-30-11         1         Upper Hydrant Rod OL         Steel         42700 366           62-30-12         1         Lower Hydrant Rod         Steel         42700 37           62-31         1         Drain Lever         Bronze (See Note 10)         42700 37           62-31         1         Drain Lever Washer         Rubber         42700 39           62-33         3         Drain Lever Rivet         Brass         42700 40           62-34-3         3         Drain Lever Rivet         Brass         42700 41LD           62-35-OR         1         Hydrant Seat Draining         Bronze (See Note 10)         42700 41LD           62-35-OR         1			-		
62-30-03         1         Hydrant Spring         Spring Steel         42700 33           62-30-04         1         Spring Plate         Steel         42700 34           62-30-06         1         Travel Stop Nut OL         Bronze (See Note 10)         42700 10           62-30-07         1         Spring Plate Pin         Steel         42700 35           62-30-11         1         Upper Hydrant Rod OR         Steel         42700 361           62-30-12         1         Lower Hydrant Rod OL         Steel         42700 362           62-30-12         1         Lower Hydrant Rod         Steel         42700 362           62-31         1         Drain Lever         Bronze (See Note 10)         42700 38           62-31         1         Drain Lever Washer         Rubber         42700 39           62-33         3         Drain Lever Rivet         Brass         42700 40           62-34         3         Drain Lever Rivet         Brass         42700 41           62-35-OR         1         Hydrant Seat Draining         Bronze (See Note 10)         42700 41           62-36-2         1         Seat O-ring-Outside         Buna-N         42700 42           62-36-3         1         Seat O-ring-				-	
62-30-04         1         Spring Plate         Steel         42700 34           62-30-06         1         Travel Stop Nut OL         Bronze (See Note 10)         42700 03           62-30-06         1         Travel Stop Nut OR         Bronze (See Note 10)         42700 10           62-30-07         1         Spring Plate Pin         Steel         42700 35           62-30-11         1         Upper Hydrant Rod OR         Steel         42700 362           62-30-12         1         Lower Hydrant Rod OL         Steel         42700 37           62-31         1         Drain Lever         Bronze (See Note 10)         42700 37           62-31         1         Drain Lever Washer         Rubber         42700 39           62-33         3         Drain Lever Washer         Rubber         42700 39           62-34         3         Drain Lever Rivet         Brass         42700 40           62-35-OR         1         Hydrant Seat Draining         Bronze (See Note 10)         42700 41LD           62-36-20         1         Hydrant Seat Draining         Bronze (See Note 10)         42700 42           62-36-3         1         Seat O-ring-Inside         Buna-N         42700 42           62-37-OR <t< td=""><td></td><td></td><td></td><td></td><td></td></t<>					
62-30-06         1         Travel Stop Nut OL         Bronze (See Note 10)         42700 03           62-30-06         1         Travel Stop Nut OR         Bronze (See Note 10)         42700 10           62-30-07         1         Spring Plate Pin         Steel         42700 35           62-30-11         1         Upper Hydrant Rod OR         Steel         42700 361           62-30-11         1         Upper Hydrant Rod OL         Steel         42700 37           62-30-12         1         Lower Hydrant Rod         Steel         42700 37           62-31         1         Drain Lever         Bronze (See Note 10)         42700 38           62-33         3         Drain Lever Washer         Rubber         42700 39           62-34         3         Drain Lever Rivet         Brass         42700 40           62-35-OR         1         Hydrant Seat Solid         Bronze (See Note 10)         42700 41LD           62-35-OR         1         Hydrant Seat Draining         Bronze (See Note 10)         42700 41WD           62-36-2         1         Seat O-ring-Outside         Buna-N         42700 43           62-37-OR         1         Drain Ring         Bronze (See Note 10)         42700 43           62-38-1 <td>62-30-03</td> <td></td> <td>Hydrant Spring</td> <td><del></del></td> <td></td>	62-30-03		Hydrant Spring	<del></del>	
62-30-06         1         Travel Stop Nut OR         Bronze (See Note 10)         42700 10           62-30-07         1         Spring Plate Pin         Steel         42700 35           62-30-11         1         Upper Hydrant Rod OR         Steel         42700 361           62-30-12         1         Upper Hydrant Rod OL         Steel         42700 362           62-30-12         1         Lower Hydrant Rod         Steel         42700 37           62-31         1         Drain Lever         Bronze (See Note 10)         42700 38           62-33         3         Drain Lever Washer         Rubber         42700 39           62-34         3         Drain Lever Rivet         Brass         42700 40           62-35-OR         1         Hydrant Seat Solid         Bronze (See Note 10)         42700 41LD           62-35-OR         1         Hydrant Seat Draining         Bronze (See Note 10)         42700 41UD           62-36-2         1         Seat O-ring-Outside         Buna-N         42700 41UD           62-36-3         1         Seat O-ring-Inside         Buna-N         42700 42           62-36-3         1         Seat O-ring-Inside         Buna-N         42700 43           62-37-OR         1 </td <td></td> <td></td> <td>Spring Plate</td> <td>Steel</td> <td>42700 34</td>			Spring Plate	Steel	42700 34
62-30-07         1         Spring Plate Pin         Steel         42700 35           62-30-11         1         Upper Hydrant Rod OR         Steel         42700 361           62-30-12         1         Upper Hydrant Rod OL         Steel         42700 37           62-31         1         Drain Lever         Bronze (See Note 10)         42700 38           62-33         3         Drain Lever Washer         Rubber         42700 39           62-34         3         Drain Lever Rivet         Brass         42700 40           62-35-OR         1         Hydrant Seat Solid         Bronze (See Note 10)         42700 41LD           62-35-OR         1         Hydrant Seat Draining         Bronze (See Note 10)         42700 41WD           62-36-2         1         Seat O-ring-Outside         Buna-N         42700 42           62-36-3         1         Seat O-ring-Outside         Buna-N         42700 43           62-37-OR         1         Drain Ring         Bronze (See Note 10)         42700 43           62-38-1         1         Drain Ring         Bronze (See Note 10)         42700 44           62-38-1         1         Barrel Gasket         Composition Rubber         42700 45           62-38-1	62-30-06	1	Travel Stop Nut OL	Bronze (See Note 10)	42700 03
62-30-11         1         Upper Hydrant Rod OR         Steel         42700 361           62-30-11         1         Upper Hydrant Rod OL         Steel         42700 362           62-30-12         1         Lower Hydrant Rod         Steel         42700 37           62-31         1         Drain Lever         Bronze (See Note 10)         42700 38           62-33         3         Drain Lever Washer         Rubber         42700 49           62-34         3         Drain Lever Rivet         Brass         42700 40           62-35-OR         1         Hydrant Seat Solid         Bronze (See Note 10)         42700 41LD           62-35-OR         1         Hydrant Seat Draining         Bronze (See Note 10)         42700 41WD           62-36-OR         1         Hydrant Seat Draining         Bronze (See Note 10)         42700 41WD           62-36-2         1         Seat O-ring-Outside         Buna-N         42700 42           62-36-3         1         Seat O-ring-Inside         Buna-N         42700 43           62-37-OR         1         Drain Ring         Bronze (See Note 10)         42700 44           62-38         1         Drain Ring Gasket         Composition Rubber         42700 45           62-38-1<	62-30-06	1	Travel Stop Nut OR	Bronze (See Note 10)	42700 10
62-30-11         1         Upper Hydrant Rod OL         Steel         42700 362           62-30-12         1         Lower Hydrant Rod         Steel         42700 37           62-31         1         Drain Lever         Bronze (See Note 10)         42700 38           62-33         3         Drain Lever Washer         Rubber         42700 39           62-34         3         Drain Lever Rivet         Brass         42700 40           62-35-OR         1         Hydrant Seat Solid         Bronze (See Note 10)         42700 41LD           62-35-OR         1         Hydrant Seat Draining         Bronze (See Note 10)         42700 41WD           62-35-OR         1         Hydrant Seat Draining         Bronze (See Note 10)         42700 41WD           62-36-OR         1         Hydrant Seat Oring-Outside         Buna-N         42700 42           62-36-2         1         Seat O-ring-Outside         Buna-N         42700 42           62-36-3         1         Seat O-ring-Inside         Buna-N         42700 43           62-37-OR         1         Drain Ring         Bronze (See Note 10)         42700 43           62-38-1         1         Drain Ring Gasket         Composition Rubber         42700 45	62-30-07	1	Spring Plate Pin	Steel	42700 35
62-30-12         1         Lower Hydrant Rod         Steel         42700 37           62-31         1         Drain Lever         Bronze (See Note 10)         42700 38           62-33         3         Drain Lever Washer         Rubber         42700 39           62-34         3         Drain Lever Rivet         Brass         42700 40           62-35-OR         1         Hydrant Seat Solid         Bronze (See Note 10)         42700 41LD           62-35-OR         1         Hydrant Seat Draining         Bronze (See Note 10)         42700 41WD           62-36-2         1         Seat O-ring-Outside         Buna-N         42700 42           62-36-3         1         Seat O-ring-Inside         Buna-N         42700 43           62-37-OR         1         Drain Ring         Bronze (See Note 10)         42700 43           62-38-0         1         Drain Ring         Bronze (See Note 10)         42700 44           62-38         1         Drain Ring Gasket         Composition Rubber         42700 45           62-38-1         1         Barrel Gasket         Composition Rubber         42700 46           62-39-8         8         Base SS Bolt and Nut         Stainless Steel         42700 49           62-39-9 <td>62-30-11</td> <td>1</td> <td>Upper Hydrant Rod OR</td> <td>Steel</td> <td>42700 361</td>	62-30-11	1	Upper Hydrant Rod OR	Steel	42700 361
62-31         1         Drain Lever         Bronze (See Note 10)         42700 38           62-33         3         Drain Lever Washer         Rubber         42700 39           62-34         3         Drain Lever Rivet         Brass         42700 40           62-35-OR         1         Hydrant Seat Solid         Bronze (See Note 10)         42700 41LD           62-35-OR         1         Hydrant Seat Draining         Bronze (See Note 10)         42700 41WD           62-36-2         1         Seat O-ring-Outside         Buna-N         42700 42           62-36-3         1         Seat O-ring-Inside         Buna-N         42700 43           62-36-3         1         Drain Ring         Bronze (See Note 10)         42700 43           62-37-OR         1         Drain Ring         Bronze (See Note 10)         42700 43           62-38         1         Drain Ring Gasket         Composition Rubber         42700 45           62-38-1         1         Barrel Gasket         Composition Rubber         42700 46           62-38-6         1         Base Gasket         Composition Rubber         42700 47           62-39-9         8         Barrel Bolt and Nut         Stainless Steel         42700 49           62-40	62-30-11	1	Upper Hydrant Rod OL	Steel	42700 362
62-31         1         Drain Lever         Bronze (See Note 10)         42700 38           62-33         3         Drain Lever Washer         Rubber         42700 39           62-34         3         Drain Lever Rivet         Brass         42700 40           62-35-OR         1         Hydrant Seat Solid         Bronze (See Note 10)         42700 41LD           62-35-OR         1         Hydrant Seat Draining         Bronze (See Note 10)         42700 41WD           62-36-2         1         Seat O-ring-Outside         Buna-N         42700 42           62-36-3         1         Seat O-ring-Inside         Buna-N         42700 43           62-37-OR         1         Drain Ring         Bronze (See Note 10)         42700 43           62-38-3         1         Drain Ring         Bronze (See Note 10)         42700 43           62-38         1         Drain Ring Gasket         Composition Rubber         42700 45           62-38-1         1         Barrel Gasket         Composition Rubber         42700 46           62-38-6         1         Base Gasket         Composition Rubber         42700 47           62-39-9         8         Base SS Bolt and Nut         Stainless Steel         42700 49           62-4	62-30-12	1	Lower Hydrant Rod	Steel	42700 37
62-33         3         Drain Lever Washer         Rubber         42700 39           62-34         3         Drain Lever Rivet         Brass         42700 40           62-35-OR         1         Hydrant Seat Solid         Bronze (See Note 10)         42700 41LD           62-35-OR         1         Hydrant Seat Draining         Bronze (See Note 10)         42700 41WD           62-36-2         1         Seat O-ring-Outside         Buna-N         42700 42           62-36-3         1         Seat O-ring-Inside         Buna-N         42700 43           62-37-OR         1         Drain Ring         Bronze (See Note 10)         42700 44           62-38         1         Drain Ring         Bronze (See Note 10)         42700 44           62-38-1         1         Barrel Gasket         Composition Rubber         42700 45           62-38-1         1         Base Gasket         Composition Rubber         42700 46           62-38-6         1         Base Gasket         Composition Rubber         42700 47           62-39         8         Base SS Bolt and Nut         Stainless Steel         42700 48           62-39-9         8         Barrel Bolt and Nut         See Note 4         42700 49           62-40		1			
62-34         3         Drain Lever Rivet         Brass         42700 40           62-35-OR         1         Hydrant Seat Solid         Bronze (See Note 10)         42700 41LD           62-35-OR         1         Hydrant Seat Draining         Bronze (See Note 10)         42700 41WD           62-36-2         1         Seat O-ring-Outside         Buna-N         42700 42           62-36-3         1         Seat O-ring-Inside         Buna-N         42700 43           62-37-OR         1         Drain Ring         Bronze (See Note 10)         42700 44           62-38         1         Drain Ring Gasket         Composition Rubber         42700 45           62-38-1         1         Barrel Gasket         Composition Rubber         42700 45           62-38-6         1         Base Gasket         Composition Rubber         42700 47           62-39         8         Base SS Bolt and Nut         Stainless Steel         42700 48           62-39-9         8         Barrel Bolt and Nut         See Note 4         42700 49           62-40         1         Hydrant Valve Top         Gray Iron         42700 50           62-41         1         Hydrant Valve Bottom         Ductile Iron         42700 01           62-4				1	
62-35-OR         1         Hydrant Seat Solid         Bronze (See Note 10)         42700 41LD           62-35-OR         1         Hydrant Seat Draining         Bronze (See Note 10)         42700 41WD           62-36-2         1         Seat O-ring-Outside         Buna-N         42700 42           62-36-3         1         Seat O-ring-Inside         Buna-N         42700 43           62-37-OR         1         Drain Ring         Bronze (See Note 10)         42700 44           62-38         1         Drain Ring Gasket         Composition Rubber         42700 45           62-38-1         1         Barrel Gasket         Composition Rubber         42700 46           62-38-6         1         Base Gasket         Composition Rubber         42700 47           62-39-9         8         Base SS Bolt and Nut         Stainless Steel         42700 48           62-39-9         8         Barrel Bolt and Nut         See Note 4         42700 49           62-40         1         Hydrant Valve Top         Gray Iron         42700 50           62-41         1         Hydrant Valve         Rubber         42700 01           62-42         1         Hydrant Valve Bottom         Ductile Iron         42700 51           62-46					
62-35-OR         1         Hydrant Seat Draining         Bronze (See Note 10)         42700 41WD           62-36-2         1         Seat O-ring-Outside         Buna-N         42700 42           62-36-3         1         Seat O-ring-Inside         Buna-N         42700 43           62-37-OR         1         Drain Ring         Bronze (See Note 10)         42700 44           62-38         1         Drain Ring Gasket         Composition Rubber         42700 45           62-38-1         1         Barrel Gasket         Composition Rubber         42700 46           62-38-6         1         Base Gasket         Composition Rubber         42700 47           62-39-9         8         Base SS Bolt and Nut         Stainless Steel         42700 48           62-39-9         8         Barrel Bolt and Nut         See Note 4         42700 49           62-40         1         Hydrant Valve Top         Gray Iron         42700 50           62-41         1         Hydrant Valve         Rubber         42700 01           62-42         1         Hydrant Valve Bottom         Ductile Iron         42700 51           62-46-5         1         6 Mechanical Joint Base         Ductile Iron         42700 52					
62-36-2         1         Seat O-ring-Outside         Buna-N         42700 42           62-36-3         1         Seat O-ring-Inside         Buna-N         42700 43           62-37-OR         1         Drain Ring         Bronze (See Note 10)         42700 44           62-38         1         Drain Ring Gasket         Composition Rubber         42700 45           62-38-1         1         Barrel Gasket         Composition Rubber         42700 46           62-38-6         1         Base Gasket         Composition Rubber         42700 47           62-39         8         Base SS Bolt and Nut         Stainless Steel         42700 48           62-39-9         8         Barrel Bolt and Nut         See Note 4         42700 49           62-40         1         Hydrant Valve Top         Gray Iron         42700 50           62-41         1         Hydrant Valve         Rubber         42700 01           62-42         1         Hydrant Valve Bottom         Ductile Iron         42700 02           62-46-5         1         6 Mechanical Joint Base         Ductile Iron         42700 51           62-144         1         Weather Shield         Rubber         42700 52		+			
62-36-3         1         Seat O-ring-Inside         Buna-N         42700 43           62-37-OR         1         Drain Ring         Bronze (See Note 10)         42700 44           62-38         1         Drain Ring Gasket         Composition Rubber         42700 45           62-38-1         1         Barrel Gasket         Composition Rubber         42700 46           62-38-6         1         Base Gasket         Composition Rubber         42700 47           62-39         8         Base SS Bolt and Nut         Stainless Steel         42700 48           62-39-9         8         Barrel Bolt and Nut         See Note 4         42700 49           62-40         1         Hydrant Valve Top         Gray Iron         42700 50           62-41         1         Hydrant Valve         Rubber         42700 01           62-42         1         Hydrant Valve Bottom         Ductile Iron         42700 02           62-46-5         1         6 Mechanical Joint Base         Ductile Iron         42700 51           62-144         1         Weather Shield         Rubber         42700 52		<del>                                     </del>			
62-37-OR         1         Drain Ring         Bronze (See Note 10)         42700 44           62-38         1         Drain Ring Gasket         Composition Rubber         42700 45           62-38-1         1         Barrel Gasket         Composition Rubber         42700 46           62-38-6         1         Base Gasket         Composition Rubber         42700 47           62-39         8         Base SS Bolt and Nut         Stainless Steel         42700 48           62-39-9         8         Barrel Bolt and Nut         See Note 4         42700 49           62-40         1         Hydrant Valve Top         Gray Iron         42700 50           62-41         1         Hydrant Valve         Rubber         42700 01           62-42         1         Hydrant Valve Bottom         Ductile Iron         42700 02           62-46-5         1         6 Mechanical Joint Base         Ductile Iron         42700 51           62-144         1         Weather Shield         Rubber         42700 52					
62-38         1         Drain Ring Gasket         Composition Rubber         42700 45           62-38-1         1         Barrel Gasket         Composition Rubber         42700 46           62-38-6         1         Base Gasket         Composition Rubber         42700 47           62-39         8         Base SS Bolt and Nut         Stainless Steel         42700 48           62-39-9         8         Barrel Bolt and Nut         See Note 4         42700 49           62-40         1         Hydrant Valve Top         Gray Iron         42700 50           62-41         1         Hydrant Valve         Rubber         42700 01           62-42         1         Hydrant Valve Bottom         Ductile Iron         42700 02           62-46-5         1         6 Mechanical Joint Base         Ductile Iron         42700 51           62-144         1         Weather Shield         Rubber         42700 52					
62-38-1         1         Barrel Gasket         Composition Rubber         42700 46           62-38-6         1         Base Gasket         Composition Rubber         42700 47           62-39         8         Base SS Bolt and Nut         Stainless Steel         42700 48           62-39-9         8         Barrel Bolt and Nut         See Note 4         42700 49           62-40         1         Hydrant Valve Top         Gray Iron         42700 50           62-41         1         Hydrant Valve         Rubber         42700 01           62-42         1         Hydrant Valve Bottom         Ductile Iron         42700 02           62-46-5         1         6 Mechanical Joint Base         Ductile Iron         42700 51           62-144         1         Weather Shield         Rubber         42700 52					
62-38-6         1         Base Gasket         Composition Rubber         42700 47           62-39         8         Base SS Bolt and Nut         Stainless Steel         42700 48           62-39-9         8         Barrel Bolt and Nut         See Note 4         42700 49           62-40         1         Hydrant Valve Top         Gray Iron         42700 50           62-41         1         Hydrant Valve         Rubber         42700 01           62-42         1         Hydrant Valve Bottom         Ductile Iron         42700 02           62-46-5         1         6 Mechanical Joint Base         Ductile Iron         42700 51           62-144         1         Weather Shield         Rubber         42700 52					
62-39         8         Base SS Bolt and Nut         Stainless Steel         42700 48           62-39-9         8         Barrel Bolt and Nut         See Note 4         42700 49           62-40         1         Hydrant Valve Top         Gray Iron         42700 50           62-41         1         Hydrant Valve         Rubber         42700 01           62-42         1         Hydrant Valve Bottom         Ductile Iron         42700 02           62-46-5         1         6 Mechanical Joint Base         Ductile Iron         42700 51           62-144         1         Weather Shield         Rubber         42700 52				-	
62-39-9         8         Barrel Bolt and Nut         See Note 4         42700 49           62-40         1         Hydrant Valve Top         Gray Iron         42700 50           62-41         1         Hydrant Valve         Rubber         42700 01           62-42         1         Hydrant Valve Bottom         Ductile Iron         42700 02           62-46-5         1         6 Mechanical Joint Base         Ductile Iron         42700 51           62-144         1         Weather Shield         Rubber         42700 52				<u> </u>	
62-40         1         Hydrant Valve Top         Gray Iron         42700 50           62-41         1         Hydrant Valve         Rubber         42700 01           62-42         1         Hydrant Valve Bottom         Ductile Iron         42700 02           62-46-5         1         6 Mechanical Joint Base         Ductile Iron         42700 51           62-144         1         Weather Shield         Rubber         42700 52					
62-41         1         Hydrant Valve         Rubber         42700 01           62-42         1         Hydrant Valve Bottom         Ductile Iron         42700 02           62-46-5         1         6 Mechanical Joint Base         Ductile Iron         42700 51           62-144         1         Weather Shield         Rubber         42700 52		+			
62-42         1         Hydrant Valve Bottom         Ductile Iron         42700 02           62-46-5         1         6 Mechanical Joint Base         Ductile Iron         42700 51           62-144         1         Weather Shield         Rubber         42700 52				<del>                                     </del>	
62-46-5         1         6 Mechanical Joint Base         Ductile Iron         42700 51           62-144         1         Weather Shield         Rubber         42700 52					
62-144 1 Weather Shield Rubber 42700 52					
	62-46-5	1	6 Mechanical Joint Base	Ductile Iron	42700 51
62-147   1   Seat Wrench   Cast Iron   42700 62	62-144	1	Weather Shield	Rubber	42700 52
	62-147	1	Seat Wrench	Cast Iron	42700 62

# American-Darling B-62-B-5

#### **B-62-B Break Repair Kit**



The B-62-B Break Repair Kit makes it a quick and simple job to repair a hydrant that has been damaged by traffic. This kit contains all the parts needed to replace those parts designed to break away upon impact from a vehicle.

DESCRIPTION	PRODUCT NUMBER
B-62-B Hyd. Break Repair Kit (1985)	42716
B-62-B Hyd. Break Repair Kit (1986)	42715
B-62-B QF Hyd. Break Repair Kit	42717

**D-14** 

#### B-62-B Traffic Model Top Extension Kit



The 5¼" B-62-B hydrant is extended at the barrel flange above the ground line, eliminating any need for excavation. The B-62-B Top Extension Kit includes all parts necessary to extend the hydrant.

DESCRIPTION	PRODUCT NUMBER
6" B-62-B Hydrant Top Extension	42698
12" B-62-B Hydrant Top Extension	42699
18" B-62-B Hydrant Top Extension	42699 3
24" B-62-B Hydrant Top Extension	42699 5

#### **NOTES:**

- Longer extension barrels are available by special order. Contact your local Team EJP sales office for price and availability.
- When extending hydrants, the existing breakable coupling must be moved to the top of the new extension barrel to maintain traffic feature.

Phone: 800-EJP-24HR (357-2447) • Fax: 207-582-5637